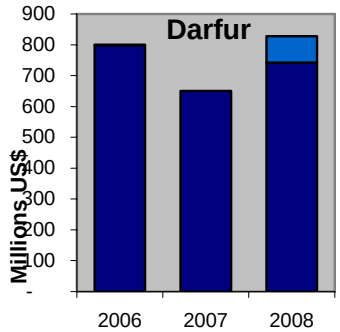


| | HA | ER | RD | RD |
|---|---|---|---|---|
| 2006 | 100% | 0% | 0% | ↗ |
| 2007 | 100% | 0% | 0% | |
| 2008 | 90% | 10% | 0% | HA |

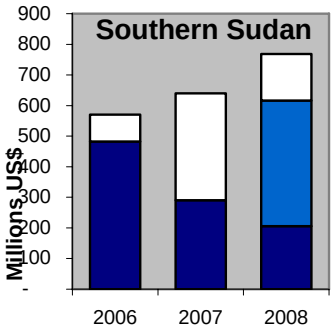


| | HA | ER | RD | RD |
|---|---|---|---|---|
| 2006 | 85% | 0% | 15% | ↗ |
| 2007 | 45% | 0% | 55% | |
| 2008 | 27% | 53% | 20% | HA |

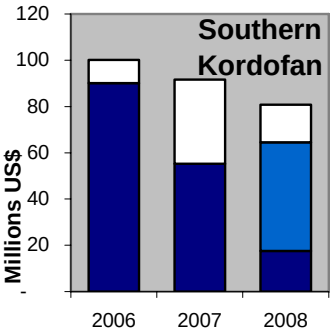


| | HA | ER | RD | RD |
|---|---|---|---|---|
| 2006 | 90% | 0% | 10% | ↗ |
| 2007 | 60% | 0% | 40% | |
| 2008 | 22% | 58% | 20% | HA |

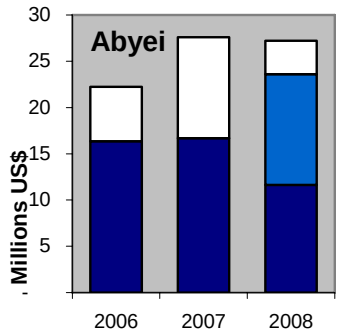


| | HA | ER | RD | RD |
|---|---|---|---|---|
| 2006 | 73% | 0% | 27% | ↗ |
| 2007 | 60% | 0% | 40% | |
| 2008 | 43% | 44% | 13% | HA |

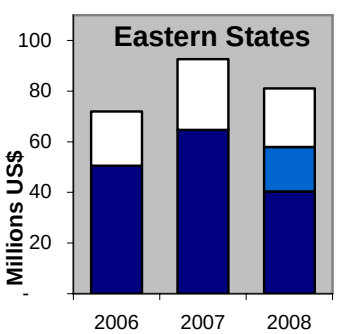


| | HA | ER | RD | RD |
|---|---|---|---|---|
| 2006 | 70% | 0% | 30% | ↗ |
| 2007 | 70% | 0% | 30% | |
| 2008 | 50% | 22% | 28% | HA |

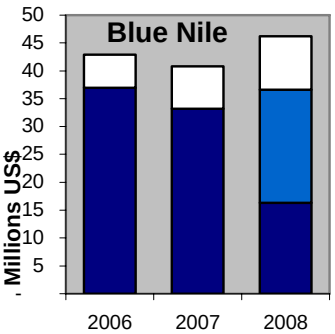


| | HA | ER | RD | RD |
|---|---|---|---|---|
| 2006 | 86% | 0% | 14% | ↗ |
| 2007 | 81% | 0% | 19% | |
| 2008 | 35% | 44% | 21% | HA |

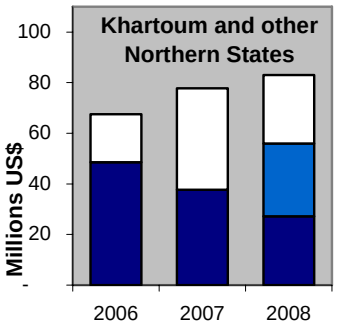


| | HA | ER | RD | RD |
|---|---|---|---|---|
| 2006 | 90% | 0% | 10% | ↗ |
| 2007 | 60% | 0% | 40% | |
| 2008 | 22% | 58% | 20% | HA |

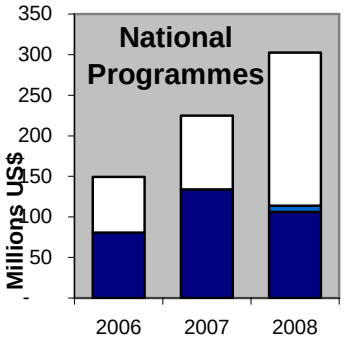


| | HA | ER | RD | RD |
|---|---|---|---|---|
| 2006 | 54% | 0% | 46% | ↗ |
| 2007 | 60% | 0% | 40% | |
| 2008 | 35% | 3% | 62% | HA |

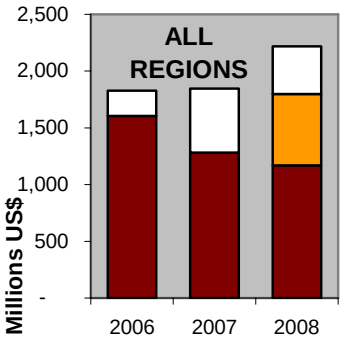


| | HA | ER | RD | RD |
|---|---|---|---|---|
| 2006 | 88% | 0% | 12% | ↗ |
| 2007 | 70% | 0% | 30% | |
| 2008 | 53% | 28% | 19% | HA |